

Girl Scouts of North-Central Alabama

105 Heatherbrooke Park Drive Birmingham, Alabama 35242 800-734-4541 www.girlscoutsnca.org

Guidelines for Projects Benefiting Girl Scouts of North-Central Alabama

Girl Scouts of North-Central Alabama welcomes the opportunity to work with girls, volunteers, service units and other groups to develop special projects that will directly impact our council through programming opportunities, facility improvements, etc. Additionally, as of October 1, 2018, GSUSA has announced that Bronze, Silver, and Gold Award projects may now directly benefit our council. Whether you are working toward achieving an award or just looking for a community service project or team building opportunity, our council has specific guidelines that must be met to ensure projects meet long-term council goals, as well as quality and safety guidelines. All projects must be approved by council staff BEFORE any work can begin.

Guidelines for Proposal Submission and Approval Process Overview

- A Project Proposal Form should be completed and submitted via the <u>online form</u>. A detailed Project Plan Presentation must be included with the Project Proposal Form. Project approval will be on a case-by-case basis dependent upon board approved strategic initiatives and council needs.
 - All program related projects will require the approval of the Chief Girl Experience Officer. These would include special events or activities, workshops, trainings, trips, etc.
 - o Projects that involve construction, fabrication, or installation of facilities or fixtures on council properties require approval from the Chief Girl Experience Officer, with final approval by the CEO. These would include projects at camp and office properties, equipment purchases, furniture building, etc.
- Girls hoping to achieve Bronze, Silver or Gold Awards should follow the guidelines of each award in addition to guidelines provided here. For Gold Award projects, council approval must be received and approval letter attached to the Gold Award Project Proposal BEFORE proposal can be submitted to the Gold Award committee for approval.
- Project Plan Presentation can be in the form of a written document or presentation slides and MUST include:
 - Detailed project description including specific purpose
 - Proposed project timeline
 - Estimated costs and budget
 - Sources of funding for project
 - Detailed description of proposed construction and materials to be used
 - o Drawings/pictures of planned project (including any proposed signage)
 - o Maps and/or Google Earth images showing proposed location of project
 - o Any relevant additional information

- Project participant list (including membership status*)
 *additional insurance is required for non-member participants
- A sample of a complete and detailed project proposal presentation is included at the end of this document. Proposal submissions submitted without all of the necessary details included will not be considered for approval.
- Council staff are a resource to facilitate and approve projects, but we are not able to provide labor or funding for materials, supplies, transportation, marketing, etc.
- Please plan up to 6 weeks for project proposal review and approval by council staff.

Longevity

Please understand that projects have a limited lifespan, especially with plans related to
facility improvements. A project will only last as long as the structure or fixture and at
times, it may be necessary for council staff to remove, demolish, change, or even replace
completed projects/items. Please understand and account for project lifespan in your
proposal. Project approval decisions will be made based upon long term facility and
program plans.

Fundraising and Money Earning

- Please refer to GSNCA's Money Earning Guidelines for information and proper processes for all money earning activities.
- Girls working on Gold Award projects should review Gold Award guidelines for additional money earning options available to them.

Naming Rights

- If signage is needed for your project, permanent signage, branding, and recognition must follow GSUSA and council guidelines and must be approved as part of the project approval process. Specific girl names will not be recognized, but troops, award levels, and service units may be.
- To receive approval for signage, a detailed description and/or drawing of your design must be included when you submit your proposal for approval. The council website has detailed examples of approved branding and logos.
- Larger projects may be great fundraising opportunities for the council and official naming rights or sponsorships may be sold by council staff/board members either during your project or at a later date. If this is done, every effort will be made to include girls and the group working on the project, but ultimate decisions will be made by the Girl Scout CEO.

Safety

- Safety is always a priority. All council guidelines, Safety Activity Checkpoints and membership requirements must be met. If non-members will assist in the project, non-member insurance must be purchased.
- Once your project is approved, the Senior Director of Property and Program, Facility Manager, or their designee will have a conversation with you to discuss a safety plan.

Timelines

- Projects must be completed within one year of the project submission date and a project timeline must be included with the project proposal.
- Project timeline must coincide with facility and council calendars so as not to interfere with planned programming. Please note, the more notice council staff have about your plans, the more we are able to help coordinate various aspects of the project.

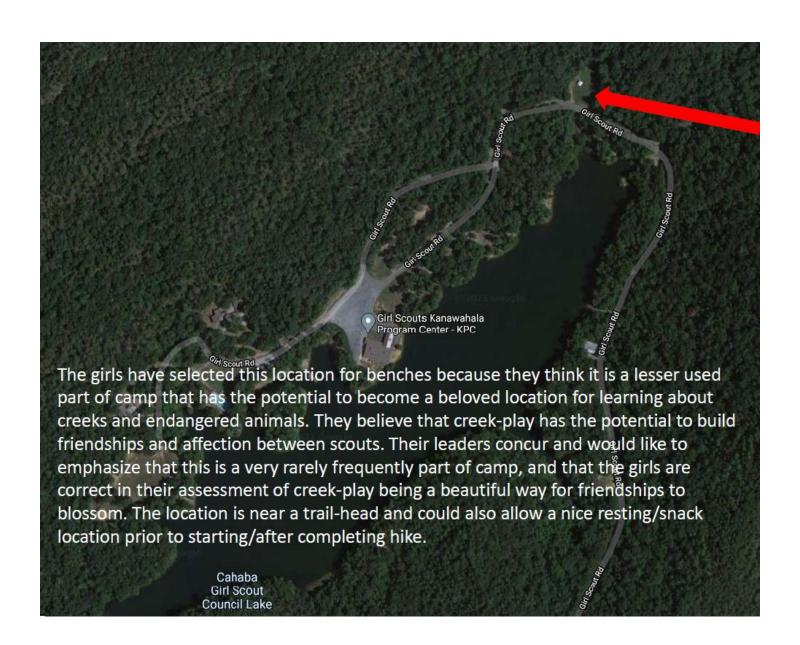
Have Fun

- Project proposals and project execution should be girl led as much as possible, based on progression and ages of girls participating. Working through the approval process from beginning to end can be a great learning experience for girls.
- Completing projects that specifically benefit the council is a great way for girls to give back and improve opportunities for sister Girl Scouts. Leaving a legacy for others can be truly inspiring! Don't forget to have fun and take pictures to share with us along the way!

GSNCA Project Resources

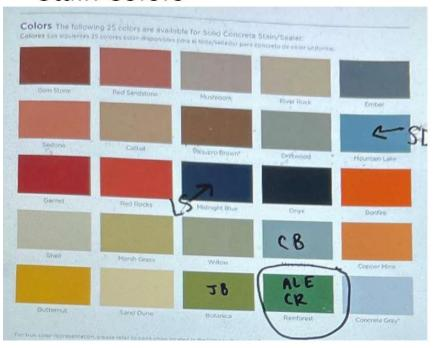
- Project Proposal Form
- GSNCA Money Earning Guidelines
- Gold Award Guidelines
- Silver Award Guidelines
- Bronze Award Guidelines
- GSNCA Camp Service Index
 - o Camp Coleman
 - Camp Trico
 - o Camp Cottaquilla
 - Kanawahala Program Center
- GSNCA Brand Center

Sample Project Proposal Presentation






Stain Colors



There will be 3 benches, each 4 foot in length. Benches will be constructed of 3 cinder-blocks per Right and Left side. These will be stacked, concreted together, and secured with rebar into the earth, the initial block will be dug about 6 inches down, in order to stabilize. The top two cinder blocks will have a mosiac design, already completed by the girls, on the outer surface. The other sides of the cinder blocks will be painted with "rainforest" concrete paint. The benches will be done with a 2-way support system construction, with a smaller board secured to the cinder blocks with concrete screws, then the longer boards (two per length) attached length wise (the dimensions will be 2'x10'x4'). The wood will be painted with All-In-One stain and sealer, the color will be Honey-Gold Semitransparent.



Source of Funds

• The troop is using money raised from cookie sales as well as from council early-bird registration perks and money donated through troop dues/parent donations. Cinder block/Mosaic portion is already purchased/completed. Remaining is the lumbar and paints. We are also working on a possible donation of lumber/paints through Lowes. At present time, troop has enough funds to complete the project with or without the donation. I don't feel the council needs to have any concerns of a 1/2 completed project, we will be installing the entire project at one time, the funds are secured through commitment of parents of troop that has been long standing for the past 6 years.

Ongoing Maintenance and Upkeep

 We do not anticipate any ongoing maintenance. Benches should be extremely secure. Any spills can be cleaned with soap/water and will be naturally cleaned by rain. Stain/Sealer may need to be refreshed after about 3-5 years. We anticipate the wood, resealed as necessary, will last at least 15 years. Concrete benches are one of the most durable options in terms of benches, and will at least match the wood in terms of durability.